



Level 2 Physics, 2014

91170 Demonstrate understanding of waves

2.00 pm Tuesday 18 November 2014 Credits: Four

Achievement	Achievement with Merit	Achievement with Excellence	
Demonstrate understanding of waves.	Demonstrate in-depth understanding of waves.	Demonstrate comprehensive understanding of waves.	

Check that the National Student Number (NSN) on your admission slip is the same as the number at the top of this page.

You should attempt ALL the questions in this booklet.

Make sure that you have Resource Sheet L2–PHYSR.

91170

In your answers use clear numerical working, words and/or diagrams as required.

Numerical answers should be given with an appropriate SI unit.

If you need more space for any answer, use the page(s) provided at the back of this booklet and clearly number the question.

Check that this booklet has pages 2–10 in the correct order and that none of these pages is blank.

YOU MUST HAND THIS BOOKLET TO THE SUPERVISOR AT THE END OF THE EXAMINATION.

TOTAL	
	ASSESSOR'S USE ONLY

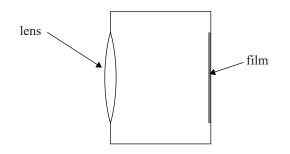
© New Zealand Qualifications Authority, 2014. All rights reserved.

No part of this publication may be reproduced by any means without the prior permission of the New Zealand Qualifications Authority.

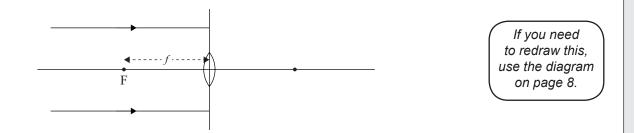
ASSESSOR'S USE ONLY

QUESTION ONE: THE CAMERA

Moana is on holiday at the beach and has a disposable underwater camera. The camera is like a box with a lens at the front and a film at the back, as shown in the diagram below.

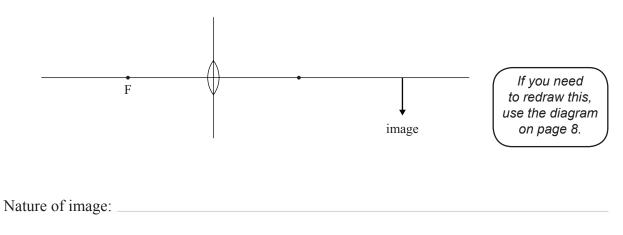


(a) Complete the diagram below showing what happens to the two light rays.



(b) The diagram below shows the **image** formed on the film when Moana takes a picture.

Draw two rays to locate the position of the **object**. State the **nature** of the image (real OR virtual).

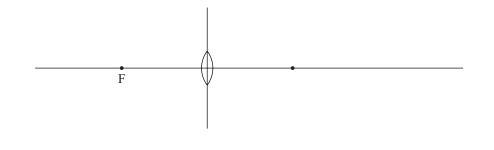


ASSESSOR'S USE ONLY

(c) Moana takes another picture. The image is 1.5 cm high and 5.5 cm from the lens. The focal length of the lens is 5.0 cm.

Calculate the height of the object that she is taking a picture of.

(d) Explain why Moana cannot take a picture of any object closer than 5.0 cm. Use the diagram below to explain your answer.



QUESTION TWO: AT THE BEACH

Moana is swimming under the water. She can see a fish, and she can also see an image of the fish caused by light reflecting at the water/air interface.

air		
water		
Moana's ^{eye}	Î	<i>If you need to redraw this, use the diagram on page 8.</i>

(a) State the full name of the process by which Moana can see the image of the fish reflecting at the water/air interface.

Draw one ray on the above diagram to show this process.

(b) The critical angle at the water/air interface is 47°. The refractive index of air is 1.0.

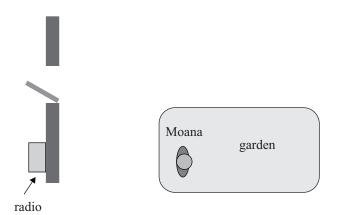
Calculate the refractive index of the water.

(c) A beam of red light passes from the air into the water.

Calculate the **wavelength** and the **frequency** of the light beam as it travels through the water. The speed of light in air is 3.0×10^8 m s⁻¹. The wavelength of red light in air is 6.5×10^{-7} m. ASSESSOR'S USE ONLY

ASSESSOR'S USE ONLY

(d) Moana is in her garden, which is just outside her room. There is a radio playing in her room and the door of her room is open.



By comparing the wavelengths of light and sound waves, discuss why Moana can hear, but not see, the radio.

QUESTION THREE: WATCHING THE WAVES

(a) Moana is watching water waves coming into the beach. She estimates the wave speed to be 0.50 m s^{-1} and the wavelength to be 1.2 m.

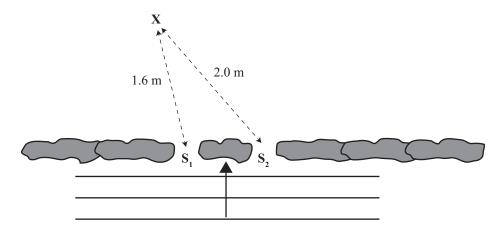
Calculate the frequency of the waves.

Give your answer with the correct unit and correct number of significant figures.

(b) At another place there are two gaps (labelled S_1 and S_2) in the line of rocks. There is a set of waves passing through the gaps, creating an interference pattern.

The difference between the distances from S_1 to X and S_2 to X is 0.40 m.

The wave speed is 0.80 m s^{-1} and one wave reaches the wall every second.

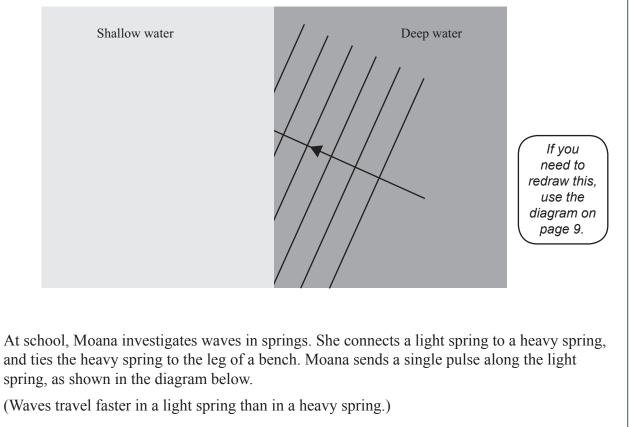


Is the point **X** at a node or an antinode?

Explain your answer.

(c) Moana watches the waves travel from deep to shallow water. In shallow water, the waves travel more slowly, compared to in deep water.

Complete the diagram showing the wavefronts and the wave direction in the shallow water.





The diagram below shows the pulse after it has moved into the heavy spring.



On the same diagram, draw the pulse reflected in the light spring showing:

• the **phase** of the pulse

(d)

• the **distance travelled** by the pulse.

Give reasons for your answer.

ASSESSOR'S USE ONLY

If you need to

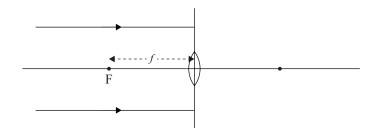
redraw this, use the

diagram on

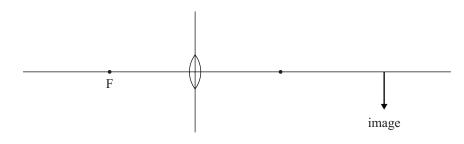
page 9.

SPARE DIAGRAMS


If you need to redraw your completion of the diagram from Question One (a), draw it on the diagram below. Make sure it is clear which diagram you want marked.



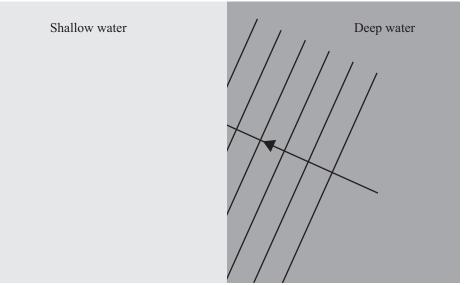
If you need to redraw the ray from Question One (b), draw it on the diagrams below. Make sure it is clear which diagram you want marked



If you need to redraw the ray from Question Two (a), draw it on the diagram below. Make sure it is clear which diagram you want marked.



If you need to redraw your completion of the diagram from Question Three (c), draw it on the diagram below. Make sure it is clear which diagram you want marked.



If you need to redraw the pulse from Question Three (d), draw it on the diagram below. Make sure it is clear which diagram you want marked.



ASSESSOR'S USE ONLY

NESTION	Extra paper if required. Write the question number(s) if applicable.	ASSE
QUESTION NUMBER		
		_
		_
		_
		_
		_
		_